

Go to the App Store on your Apple Device (iPhone or iPad)

In the search field, type in the following:

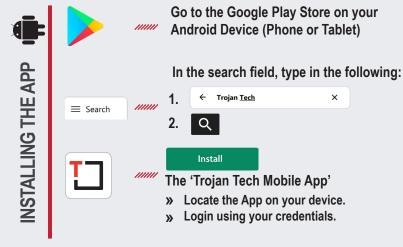







The 'Trojan Tech Mobile App'

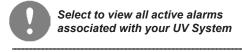
- Locate the App on your device.
- Login using your credentials.



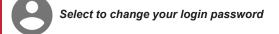


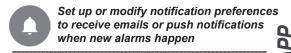
Menu Options

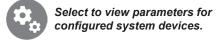


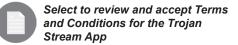




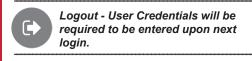












SUPPORT

Fmail:

NAVIGATING THE APP

streamsupport@trojantechnologies.com

Technical Support Web Page:

www.trojantechnologies.com/en/parts-services/ municipal

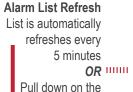
Stream Release Updates:

www.trojantechnologies.com/en/parts-services/ connectivity/stream-release-notes

Stream Product Page:

www.trojantechnologies.com/en/products/connectivity/ stream





Alarm list to refresh instantly

Only **Active Alarms** will be visible

Priority Date [Ascending] Date [Descer

Sort Active Alarms by:

Alarm List Refreshed Date, Time

H >

Alarm Date, Alarm Time Device I.D ALARM NAME Alarm Date, Alarm Time Device I.D

ALARM NAME

support media

Severity

Red Critical / Major Alarm

Minor Alarm

ALL MEDIA




Media Formats Available:















NOTIFICATION PREFERENCES

Enable Trojan Stream App to send alarm notifications to your device

- Email
- Receive only email notifications
- Push
- Receive only mobile push notifications
- Both
- Receive both email and mobile push notifications

Receive notifications based on severity

- Major/Critical
- Receive notifications for only major/critical alarms
- Minor
- Receive notifications for only minor alarms
- Both
- Receive notifications for all alarms